Long-Term Quality-of-Life Improvements in Adults With Focal Onset Seizures Treated With XEN1101 in an Ongoing Open-Label Extension of a Phase 2b Study (X-TOLE)

Christian Brandt,¹ Vicente Villanueva,² Cynthia Harden,³ Jenny Qian,³ Constanza Luzon Rosenblut,³ Joanne Wagner,³ Christopher Kenney,³ Gregory N. Beatch³

¹Bethel Epilepsy Centre, Mara Hospital, University Hospital for Epileptology, Bielefeld, Germany; ²Refractory Epilepsy Unit, Hospital Universitario Y Politécnico La Fe, Valencia, Spain; ³Xenon Pharmaceuticals Inc., Vancouver, BC, Canada

INTRODUCTION

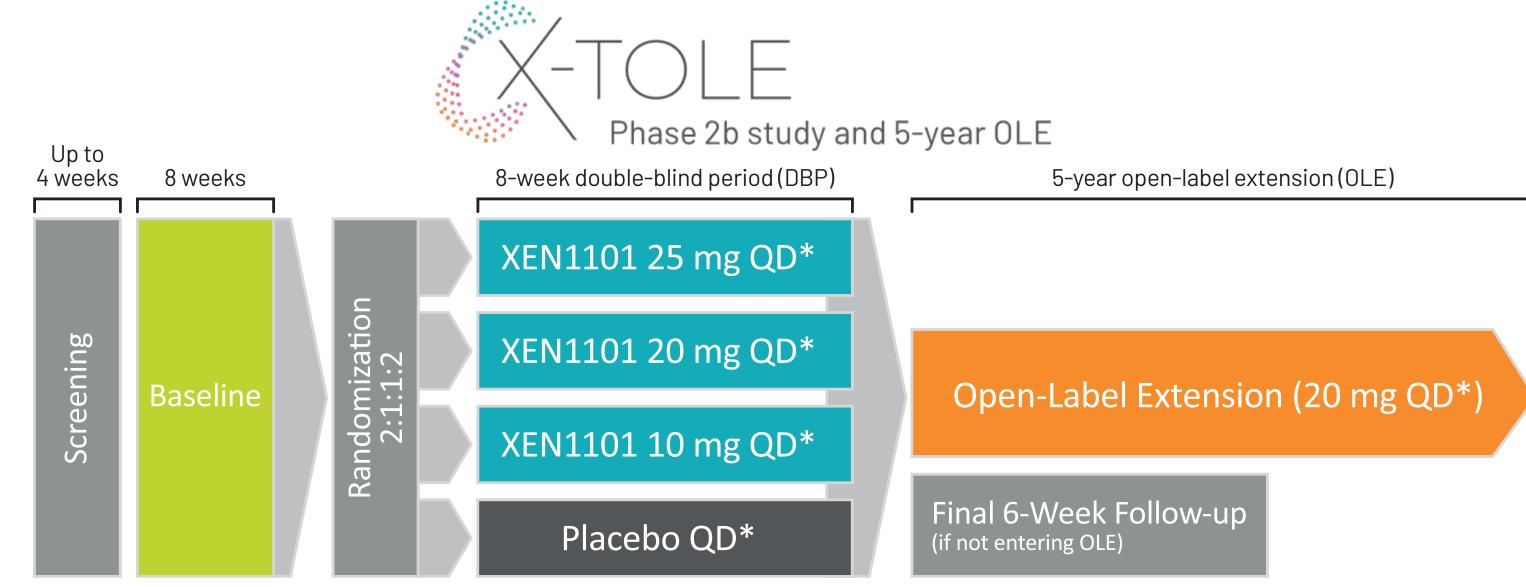
- Quality of life (QoL) is an important measure when evaluating new antiseizure medications (ASMs) as it is self-reported by
 patients and is associated with patient satisfaction¹
- The Quality of Life in Epilepsy Inventory-31 (QOLIE-31) is a validated tool that provides an overall QoL assessment and additional insight into patients' self-perceived health status across specific functional and psychosocial domains²
- XEN1101 is a novel, potent K_V 7 potassium channel opener in development for the treatment of epilepsy and major depressive disorder³
- -X-TOLE (NCT037969623⁴) is a completed Phase 2b, randomized, double-blind, placebo-controlled, parallel-group, dose-ranging, multicenter study with an ongoing optional 5-year open-label extension (OLE) evaluating the efficacy, safety, and tolerability of XEN1101 administered with food as adjunctive treatment in adults with focal onset seizures (FOS)
- In the double-blind period (DBP), XEN1101 treatment yielded a dose-dependent, highly statistically significant, and rapid reduction of seizure frequency in a difficult-to-treat patient population³
- –XEN1101 was generally well tolerated, with adverse events (AEs) consistent with other commonly prescribed ASMs
- A 12-month interim analysis of the ongoing X-TOLE OLE demonstrated that treatment with XEN1101 resulted in sustained monthly reduction in seizure frequency from DBP baseline; no new safety signals were identified⁵
- Analysis of QOLIE-31 data from the same interim analysis revealed clinically important improvements in multiple QoL domains. Patients who were seizure-free for ≥12 consecutive months in the OLE reported meaningful improvement in all QoL domains of the QOLIE-31⁶
- Here we report QoL (QOLIE-31) results from a further interim analysis of the X-TOLE OLE at 24 months (datacut September 5, 2023)

METHODS

The X-TOLE study design is shown in Figure 1

- The key eligibility criteria for the DBP were as follows:
- Aged 18–75 years (inclusive) with a diagnosis of focal epilepsy per International League Against Epilepsy criteria⁷ (≥2 y)
- -≥4 countable focal seizures per month during a planned 8-week baseline period
- during a planned 8-week baseline period
 Receiving stable treatment with 1–3 ASMs

Figure 1. Study Design



- *Administered as a once-daily capsule with food with no titration required. QD, once daily
- Patients who successfully completed the DBP with a minimum of 80% compliance with the study medication were eligible to continue in the OLE
- Patients from all prior DBP treatment arms were dosed in the OLE at XEN1101 20 mg once daily taken with food, with no titration required from any prior dose
- The primary measure of efficacy in the OLE was the median percentage change in monthly FOS frequency from DBP baseline
- Safety was assessed as severity and frequency of treatment-emergent AEs and serious AEs, clinically significant changes in laboratory findings, and other measures
- To assess the impact of XEN1101 on QoL, the QOLIE-31 questionnaire was completed at baseline, at the end of the DBP, and at OLE week-15, followed by 3-month intervals during the first 12-months of the OLE, then at 6-month intervals thereafter. Mean change in QOLIE-31 total and subscale scores at 24 months in the OLE were compared to the DBP baseline scores. Higher QOLIE-31 scores reflect a higher QoL
- Minimally important change thresholds in QOLIE-31 scores,⁸ defined as a score change that represents a clinically meaningful benefit or worsening in patient health status, were used to evaluate the impact of XEN1101 on the QoL of all patients enrolled in the OLE (overall group, OG) and a group that was seizure-free (SFG) for ≥12 consecutive months in the OLE at the interim datacut

RESULTS

- Of the 285 patients who completed the DBP, 275 (96.5%)
 continued in the OLE
- Demographics and baseline characteristics of patients in the
 OLE were consistent with those observed in the DBP (Table 1)

Table 1. Demographics and Baseline* Characteristics of the OLE Population

| Characteristic | OLE Population (N=275) |
|--|------------------------|
| Age at study entry, mean (SD), y | 41.1 (13.3) |
| Sex, n (%) | |
| Male | 137 (49.8) |
| Female | 138 (50.2) |
| Race, n (%) | |
| White | 250 (90.9) |
| Black | 11 (4.0) |
| Other | 14 (5.1) |
| Region, n (%) | |
| North America | 109 (39.6) |
| Europe | 166 (60.4) |
| BMI, kg/m², mean (SD) | 27.0 (5.2) |
| Age at epilepsy onset, mean (SD), y | 18.1 (13.8) |
| Baseline seizure rate per mo, median (IQR) | 13.5 (7.9, 30.3) |
| Number of prestudy ASMs failed, mean (SD) | 6.5 (3.68) |
| Background ASM use, n (%) | |
| 1 ASM | 23 (8.4) |
| 2 ASMs | 108 (39.3) |
| 3 ASMs | 144 (52.4) |
| CYP3A4 inducer use, n (%) | 160 (58.2) |

DBP, double-blind period; IQR, interquartile range; OLE, open-label extension.

- At 24 months in the ongoing OLE, patient retention was 60% (n=165), and monthly FOS median reduction was 83.2%
- The SFG consisted of 41 patients who had experienced seizure freedom for ≥12 months (14.9% of those enrolled in the OLE)

QoL (QOLIE-31)

At DBP baseline, patients in the OG and SFG reported the lowest mean QOLIE-31 scores for Seizure Worry (49.20 and 44.56, respectively), and the highest mean QOLIE-31 scores for Emotional Well-Being (67.15 and 67.41, respectively) (**Table 2**)

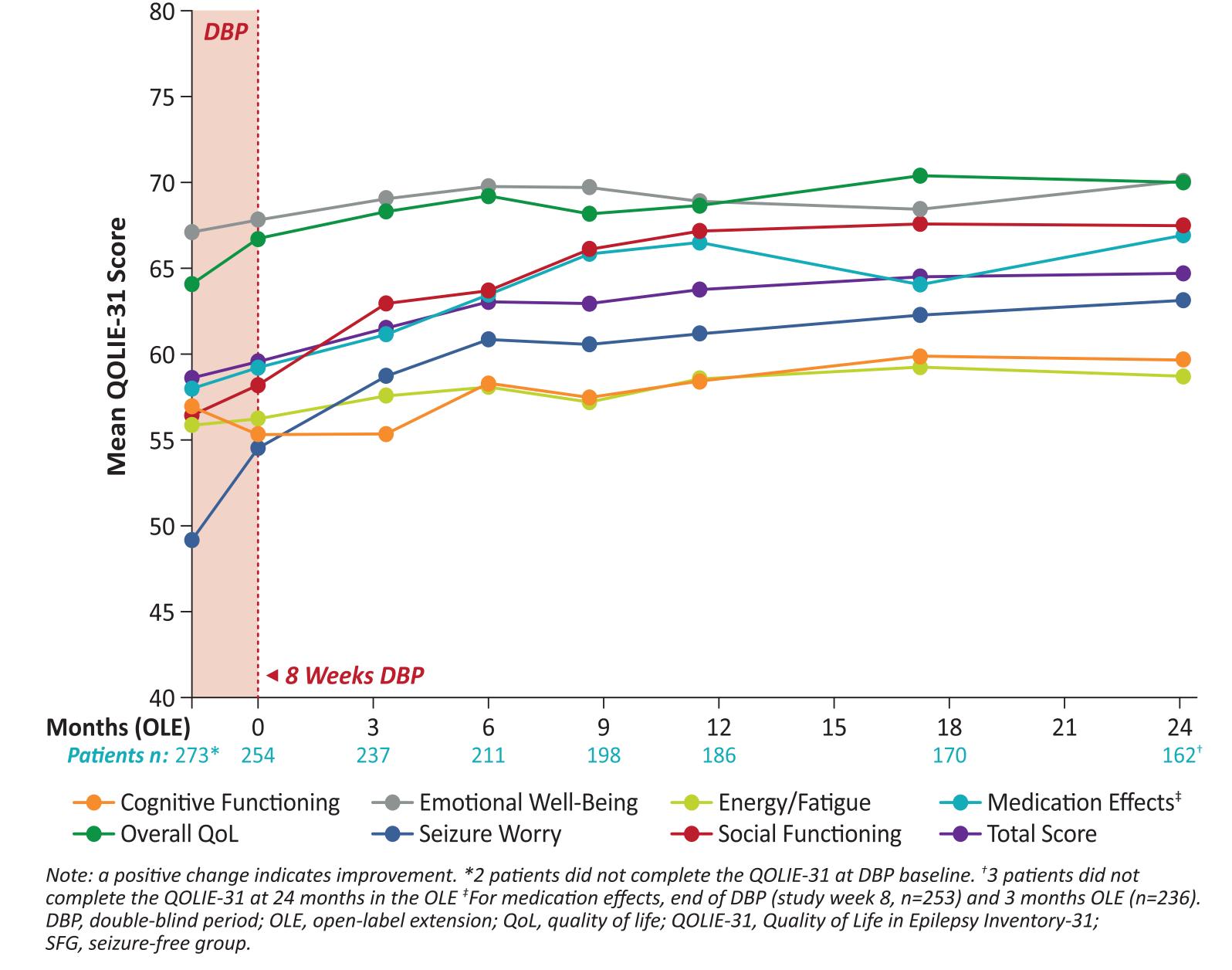
Table 2. QOLIE-31 Total and Subscale Mean Scores at DBP Baseline

| | OG (n=273*) | SFG (n=41) |
|-----------------------|----------------|---------------|
| Energy/Fatigue | 55.86 | 56.46 |
| Emotional Well-Being | 67.15 | 67.41 |
| Social Functioning | 56.47 | 55.76 |
| Cognitive Functioning | 56.93 | 57.23 |
| Medication Effects | 58.03 | 61.86 |
| Seizure Worry | 49.20 | 44.56 |
| Overall QoL | 64.10 | 63.96 |
| Total Score | 58.65 | 58.42 |

Note: QOLIE-31 total and subscale scores range from 0-100. Higher scores reflect higher QoL. *Two patients a not complete the QOLIE-31 at DBP baseline. DBP, double-blind period; OG, overall group; QoL, quality of life; QOLIE-31, Quality of Life in Epilepsy Inventory-31; SFG, seizure-free group.

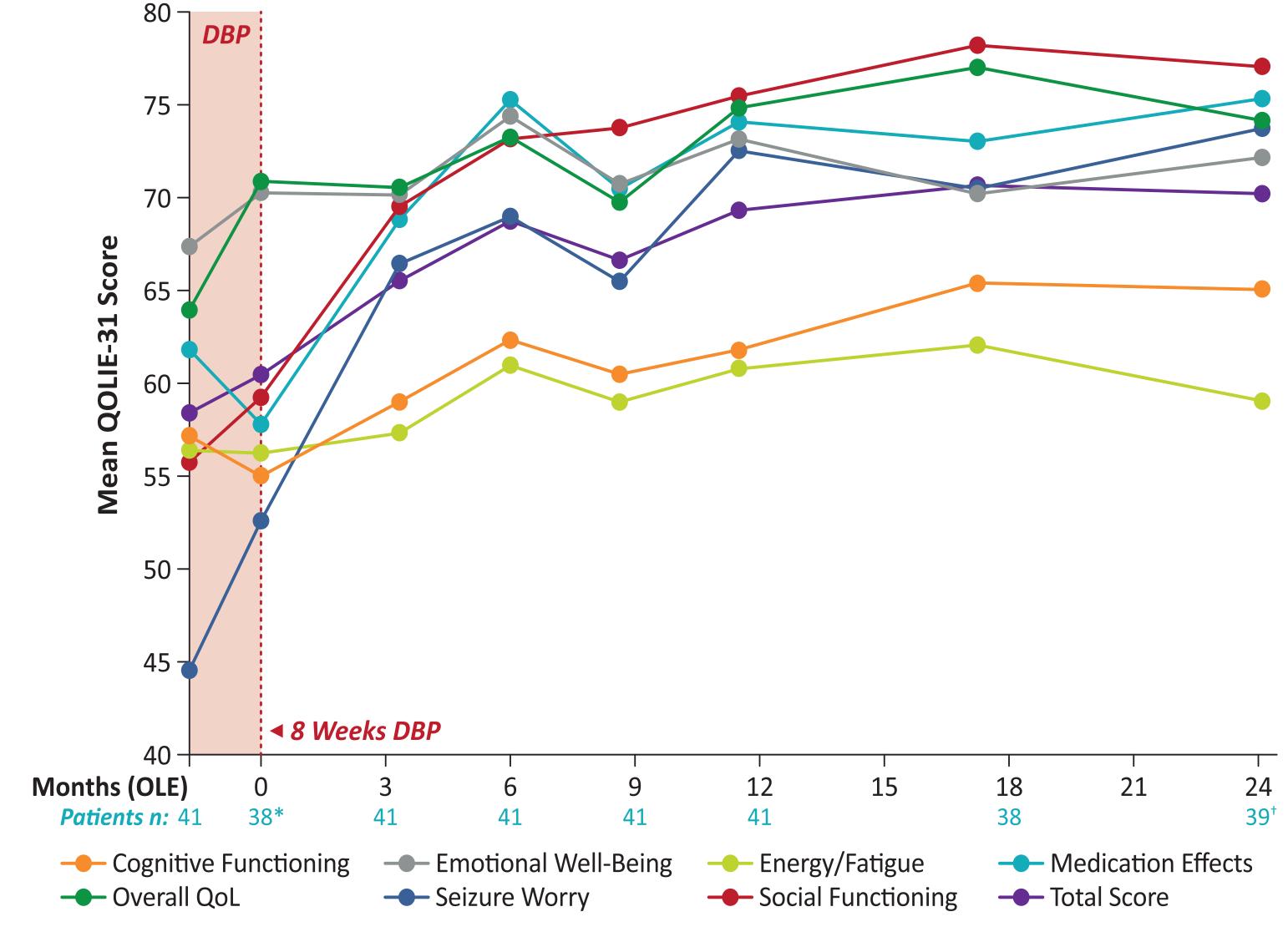
 Improvements in mean QOLIE-31 total score and most subscale scores were reported by the OG during the first 24 months of the OLE, compared to DBP baseline (Figure 2)

Figure 2. Mean QOLIE-31 Total and Subscale Scores From DBP Baseline to 24 Months of the OLE for the Overall Group



 Mean QOLIE-31 total score and all subscale scores reported by the SFG improved over the first 24 months of the OLE, compared to DBP baseline (Figure 3)

Figure 3. Mean QOLIE-31 Total and Subscale Scores from DBP Baseline to 24 Months of the OLE for the SFG



Note: a positive change indicates improvement. *3 patients in the SFG did not complete the QOLIE-31 at Week 8.[†]2 patients in the SFG did not complete the QOLIE-31 at 24 months in the OLE. DBP, double-blind period; OLE, open-label extension; QoL, quality of life QOLIE-31, Quality of Life in Epilepsy Inventory-31; SFG, seizure-free group.

At 24 months in the OLE

- –QOLIE-31 subscale scores met the threshold for clinically important improvement in the OG and SFG as follows: mean change in Seizure Worry (13.42 and 28.54 points, respectively), Social Functioning (7.77 and 21.29 points), and Medication Effects (6.31 and 13.03 points) (Table 3)
- Emotional Well-Being (5.64 points), Cognitive Functioning (7.41 points), Overall QoL (10.19 points) and total QOLIE-31 total score (11.85 points) met the threshold for clinically important improvement in the SFG (**Table 3**)

 Neither group reported QOLIE-31 Energy/Fatigue scores that met the criteria for clinically important improvement or worsening from DBP baseline

-This represents a maintenance or improvement in the number of QOLIE-31 subscale scores previously reported as clinically important at 12 months in the OLE⁶

Table 3. Mean Changes From DBP for the QOLIE-31 Total and Subscale Scores at 12 and 24 Months in the OLE

| | MIC | 12 Months | | 24 Months* | | | |
|----------------------|----------------------------------|---------------|---------------|----------------|----------------|--|--|
| | (Borghs et al 2012) ⁸ | OG (n=186) | SFG (n=29) | OG (n=162*) | SFG (n=39*) | | |
| nergy/Fatigue | 5.25 | 2.55 | 4.39 | 2.50 | 3.59 | | |
| notional Well-Being | 4.76 | 1.63 | 5.76 | 3.01 | 5.64 | | |
| ocial Functioning | 3.95 | 8.45 | 19.76 | 7.77 | 21.29 | | |
| ognitive Functioning | 5.34 | -1.14 | 4.55 | 0.12 | 7.41 | | |
| edication Effects | 5.00 | 6.06 | 12.26 | 6.31 | 13.03 | | |
| eizure Worry | 7.42 | 11.49 | 28.01 | 13.42 | 28.54 | | |
| verall QoL | 6.42 | 4.57 | 10.91 | 6.10 | 10.19 | | |
| tal Score | 5.19 | 3.75 | 10.9 | 4.53 | 11.85 | | |
| | | | | | | | |

Bold type indicates that mean change exceeds minimal important change (improvement). *2 patients in the OG and 2 in the SFG had not reached 24 months at the time of data cut. DBP, double-blind period; MIC, minimally important change, OG, overall group; OLE, open-label extension; QOLIE-31, Quality of Life in Epilepsy Inventory-31; SFG, seizure-free group.

Safety

 XEN1101 20 mg QD was generally well tolerated, and the safety profile observed was similar to that seen in the DBP. No new safety concerns were identified

CONCLUSIONS

- Clinically important improvements in QOLIE-31 subscales of Seizure Worry, Social Functioning, and Medication Effects were seen across all patients, with even greater improvements in the SFG
- The SFG achieved clinically important improvements in all QoL domains assessed by the QOLIE-31 except for Energy/Fatigue
- The improvements in Medication Effects across all patients is notable as this documented improved drug tolerability accompanied long-term seizure reduction in a difficult-to-treat epilepsy patient population
- The rapid marked improvements seen in Medication Effects, Seizure Worry, and Social Functioning in the SFG over the first 3 months of the OLE were sustained and continued to improve over the first 2 years of the OLE
- QoL improvements, as measured by the QOLIE-31, originally reported at year 1 were maintained or improved at year 2 of the X-TOLE OLE

ACKNOWLEDGEMENTS Medical writing support was provided by Robin Smith, PhD, of The Curry Rockefeller Group, LLC (Tarrytown, NY), and was funded by Xenon Pharmaceuticals Inc.

FUNDING Xenon Pharmaceuticals Inc.

DISCLOSURES Christian Brandt: support from, and/or has served as a paid consultant for Angelini, Arvelle, Eisai, Equilibre, GW Pharmaceuticals, Jazz Pharmaceuticals, Johnson & Johnson, Marinus, UCB Pharma, Xenon, and Zogenix. Vicente Villanueva: advisory boards and industry-sponsored symposia by Angelini, Bial, Eisai Inc, Jazz Pharmaceuticals, Novartis, Takeda, UCB Pharma, and Xenon. Cynthia Harden, Jenny Qian, Constanza Luzon Rosenblut, Joanne Wagner, Christopher Kenney, and Gregory N. Beatch: employees of and own stock or stock options in Xenon Pharmaceuticals Inc

REFERENCES 1. Bautista RE, et al. *Epilepsy Behav*. 2007;11(4):518-524. 2. Cramer JA, et al. *Epilepsia*. 1998;39(1):81-88. 3. French JA, et al. *JAMA Neurol*. 2023;doi:10.1001/jamaneurol.2023.3542 4. ClinicalTrials.gov. A Study to Evaluate XEN1101 as Adjunctive Therapy in Focal Epilepsy (X-TOLE). https://clinicaltrials.gov/study/NCT03796962 5. French J, et al. XEN1101, a novel potassium channel modulator: interim data from an ongoing, long-term, open-label extension of a phase 2B study (X-TOLE) in adults with focal epilepsy [Abstract number: 2.235]. Presented at: American Epilepsy Society; 2022; Nashville, TN, December 2-6, 2022. 6. Brandt C, et al. Quality of life improvements in adults with focal onset seizures treated with XEN1101 in an ongoing, long-term, open-label extension of a phase 2b study (X-TOLE)[Abstract 137). 2023. Presented at International Epilepsy Congress, 2-6 September 2023 https://www.ilae.org/files/dmfile/iec-2023-abstract-book-for-website-11.8.23.pdf 7. Fisher RS, et al. *Epilepsia*. 2017;58(4):522-530. 8. Borghs S, et al. *Epilepsy Behav*. 2012;23(3):230-234.



